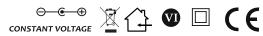
POSB12050A series

12V / 0.5A Wall mounted type AC/DC adaptor





- Universal AC input / Full range
- ErP step II / CEC level VI compliance
- No load power consumption P < 0.075W
- Protections: Overload / Short circuit / Over Voltage











ELECTRICAL SPECIFICATION

MODEL	POSB 12050A
ОИТРИТ	
Rated Voltage	12V
Rated Current	0.5A
Current Range	0÷0.5A
Rated Power	6W
Line Regulation	± 1%
Load Regulation	± 2%
Tolerance	± 8%
Ripple & Noise (max.)	120mV _{P-P}
Setup, Rise Time	5000ms, 30ms / 230VAC at full load
Hold up Time (typ.)	4ms / 230VAC at full load

INPUT	
Voltage Range	90 ÷ 264VAC
Frequency Range	47 ÷ 63Hz
Efiiciency (typ.)	80,14%
AC Current (typ.)	0.3A / 230VAC
No load Power Consumption (max.)	0.075W

PROTECTIONS		
Overload	Range: 105-200%	
	Auto-recovery.	
Short Circuit	Type: hiccup mode, auto-recovery.	
Over Voltage	Type: auto-recovery.	

POSB12050A series



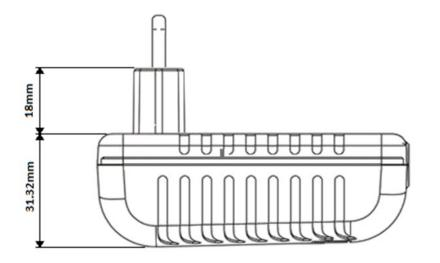
12V / 0.5A Wall mounted type AC/DC adaptor

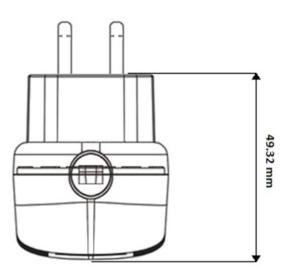
WORKING ENVIRONMENT		
Working Temperature	0°C ÷ 45°C	
Working Humidity	5 ÷ 90% RH non-condensing	
Storage Temperature and Humidity	-20°C ÷ 85°C, 5 ÷ 90% RH non-condensing	

SAFETY and EMC REGULATIONS			
Safety Standards	Compliance to EN 62368		
Withstand Voltage	IN/OUT: 3.6kVAC		
Isolation Resistance	IN/OUT: 50MΩ/500VDC/25°C/70%		
EMC Emission	Compliance to EN55032		
EMC Immunity	Compliance to EN61000-4-2, -3, -4, -5		
Harmonic Current	Compliance to EN61000-3-3; EN61000-3-2		

OTHERS				
DC wire and plug	Wire: 24AWG*2C, length = 1200mm	Plug: 2.1/5.5, positive inside		
Net Weight / Dimensions	80,2g / 67 x 38 x 74mm (L x W x H)			

MECHANICAL SPECIFICATION



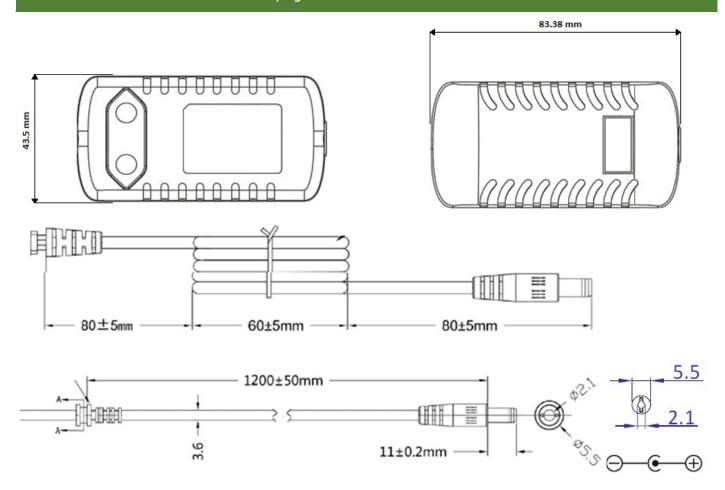


POSB12050A series

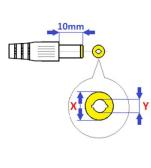


12V / 0.5A Wall mounted type AC/DC adaptor

MECHANICAL SPECIFICATION: DC wire and plug



*MODEL	DC PLUG	X [mm}	Y [mm]	Polarity	
POSB12050A	5.5x2.1mm	5.5	2.1	center positive	
POSB12050A-25	5.5x2.5mm	5.5	2.5	center positive	
POSB12050A-13	3.5x1.3mm	3.5	1.3	center positive	
POSB12050A-40	4.0x1.7mm	4.0	1.7	center positive	
POSB12050A-48	4.8x1.7mm	4.8	1.7	center positive	
POSB12050A-CN	5.5x2.1mm	5.5	2.1	center negative	
POSB12050A-25-CN	5.5x2.5mm	5.5	2.5	center negative	
POSB12050A-13-CN	3.5x1.3mm	3.5	1.3	center negative	
POSB12050A-40-CN	4.0x1.7mm	4.0	1.7	center negative	
POSB12050A-48-CN	4.8x1.7mm	4.8	1.7	center negative	



- $1. \ \textit{All parameters NOT specially mentioned are measured at 230VAC input, rated load and 25 ^{\circ} C \ of ambient temperature.}$
- 2. Ripple & noise are measured at 20MHz of bandwidth by using a 12" twisted pair-wire terminated with a $0.1\mu F$ i $47\mu F$ parallel capacitor.
- 3. Tolerance includes set up tolerance, line regulation and load regulation.
- 4. Setup and rise time is measured from 0 to 90% rated output voltage.
- 5. Power supply is considered as component not indented to apply by end-user. Power supply meets safety and EMC standards however the final equipment with power supply must be re-quality to comply with EMC Directives.